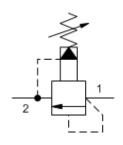
Pilot-operated, pistón balanceado alivio válvula SERIES 2 / CAPACIDAD: 200 L/min. / CAVIDAD: T-3A





sunhydraulics.com/model/RPGC 2.12(53.84) LOCATING SHOULDER PORT1 INLET PORT2 OUTLET

CONFIGURATION

L	Control	Standard Screw Adjustment
A	Adjustment Range	100 - 3000 psi (7 - 210 bar), 1000 psi (70 bar) Standard Setting
N	Seal Material	Buna-N
(none) Material/Coating		

Pilot-operated, balanced-piston relief cartridges are normally closed pressure regulating valves. When the pressure at the inlet (port 1) reaches the valve setting, the valve starts to open to tank (port 2), throttling flow to regulate the pressure. These valves are accurate, have — low pressure rise vs. flow, they are smooth and quiet, and are moderately fast.

TECHNICAL DATA

NOTAR: LOS DATOS PUEDEN VARIAR SEGÚN LA CONFIGURACIÓN . CONSULTE LA SECCIÓN DE CONFIGURATION

cavidad	T-3A
Series	2
Capacity	200 L/min.
Maximum Operating Pressure	350 bar
Factory Pressure Settings Established at	15 L/min.
Maximum Valve Leakage at 110 SUS (24 cSt)	50 cc/min.@70 bar
Response Time - Typical	10 ms
Adjustment - No. of CW Turns from Min. to Max. setting	5
Valve Hex Size	28,6 mm
Valve Installation Torque	61 - 68 Nm
Adjustment Screw Internal Hex Size	4 mm
Locknut Hex Size	15 mm
Locknut Torque	9 - 10 Nm
Seal kit - Cartridge	Buna: 990203007
Seal kit - Cartridge	EPDM: 990203014
Seal kit - Cartridge	Polyurethane: 990003002
Seal kit - Cartridge	Viton: 990203006
Model Weight	0.26 kg.

NOTES

For Series 1 cartridges configured with an O control (panel mount handknob), a .75 in. (19 mm) diameter hole is required in the panel.

CONFIGURATION OPTIONS

Model Code Example: RPGCLAN

CONTROL (L) ADJUSTMENT RANGE (A) SEAL MATERIAL (N) MATERIAL/COATING

L Standard Screw Adjustment

- C Tamper Resistant Factory Set
- Capped Screw Adjustment
- K manilla
- O Handknob with Panel Mount
- W Hex Wrench Adjustment
- Y manilla de tres agarres

A 100 - 3000 psi (7 - 210 bar), 1000 psi (70 bar) Standard Setting

- W 150 4500 psi (10,5 315 bar), 1000 psi (70 bar) Standard Setting
- **B** 50 1500 psi (3,5 105 bar), 1000 psi (70 bar) Standard
- C 150 6000 psi (10,5 420 bar), 1000 psi (70 bar) Standard Setting
- **D** 25 800 psi (1,7 55 bar), 400 psi (28 bar) Standard Setting
- E 25 400 psi (1,7 28 bar), 200 psi (14 bar) Standard Setting
- **N** 60 800 psi (4 55 bar), 400 psi (28 bar) Standard Setting
- Q 60 400 psi (4 28 bar), 200 psi (14 bar) Standard Setting

N Buna-N **E** EPDM

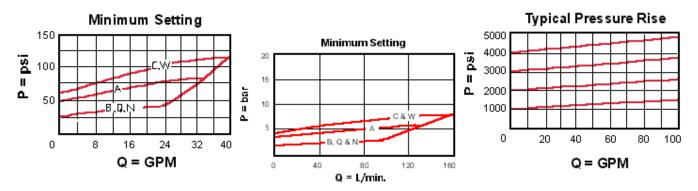
V Viton

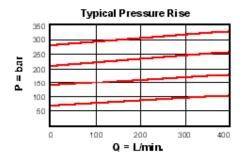
Standard Material/Coating /AP Stainless Steel, Passivated /LH Mild Steel, Zinc-Nickel

TECHNICAL FEATURES

- All 2-port relief cartridges (except pilot reliefs) are physically and functionally interchangeable (same flow path, same cavity for a given frame size).
- Will accept maximum pressure at port 2; suitable for use in cross port relief circuits. If used in cross port relief circuits, consider spool leakage.
- Main stage orifice is protected by a 150-micron stainless steel screen.
- Not suitable for use in load holding applications due to spool leakage.
- Back pressure on the tank port (port 2) is directly additive to the valve setting at a 1:1 ratio.
- Cartridges configured with EPDM seals are for use in systems with phosphate ester fluids. Exposure to petroleum based fluids, greases and lubricants will damage the seals.
- W and Y controls (where applicable) can be specified with or without a special setting. When no special setting is specified, the valve is adjustable throughout its full range using the W or Y control. When a special setting is specified, this setting represents the maximum setting of the valve.
- Corrosion resistant cartridge valves are intended for use in corrosive environments and are identified by the model code suffix /AP for external stainless steel components, or /LH for external zinc-nickel plated components. See the CONFIGURATION section for all options. For further details, please see the Materials of Construction page located under TECH RESOURCES.
- Incorporates the Sun floating style construction to minimize the possibility of internal parts binding due to excessive installation torque and/or cavity/cartridge machining variations.

PERFORMANCE CURVES





RELATED MODELS

- RPGC3 No-ajustable pilot-operated, pistón balanceado alivio válvula
- RPGC8 Pilot-operated, pistón balanceado alivio módulo principal con cavidad de control T-8A integral

